WMO OMM





World Meteorological Organization Organisation météorologique mondiale Organización Meteorológica Mundial Всемирная метеорологическая организация المنظمة العالمية للأرصاد الحوية 世界气象组织

Secrétariat

7 bis, avenue de la Paix – Case postale 2300

CH 1211 Genève 2 - Suisse Tél.: +41 (0) 22 730 81 11

Fax: +41 (0) 22 730 81 81

wmo@wmo.int - public.wmo.int

GENEVA, 22 December 2016

CNF/LCP Our ref.:

Annex:

1 (available in English only)

Subject:

Online registration of participants for the sixteenth session of Regional

Association II (12-16 February 2017)

Action required: Pre-registration of your delegation before **3 February 2017**

Dear Sir/Madam,

I wish to refer to the sixteenth session of Regional Association II (RA II-16) which will be held from 12 to 16 February 2017 in Abu Dhabi, United Arab Emirates and to inform you that the online registration of participants to the session will begin on 9 January 2017.

Given your status as Permanent Representative with WMO, you are kindly requested to pre-register each member of your delegation individually in order to avoid delays upon arrival at the venue. Upon validation of the registration by WMO, each participant will receive a confirmation letter by e-mail. The participant must bring a copy of the confirmation letter and present it to the registration desk, together with an official identification document in order to obtain a badge.

The link to the online Event Registration System (ERS), the username and password that were sent by e-mail before the sixty-eighth session of the Executive Council remain valid for all upcoming WMO meetings (https://eventregistration.wmo.int/register/). If you have forgotten your password, please follow the instructions in the Annex to this letter.

Those participants who do not pre-register will be required to register personally at the registration desk by presenting an official proof of representation, such as a letter from the relevant entity.

Please note that the submission of information through the online event registration system does not exempt Members from the need to provide valid credentials for the participating delegation.

For further information, please do not hesitate to contact the WMO Secretariat by e-mail at: registration@wmo.int.

Yours faithfully,

(E. Manaenkova) for the Secretary-General

Permanent Representatives (or Directors of Meteorological or Hydrometeorological To: Services) of Members of WMO (PR-6944)

Hydrological Advisers to Permanent Representatives) cc: Heads of international organizations) (for information)

GUIDELINES FOR PERMANENT REPRESENTATIVES

_

EVENT REGISTRATION
SYSTEM
(ERS)

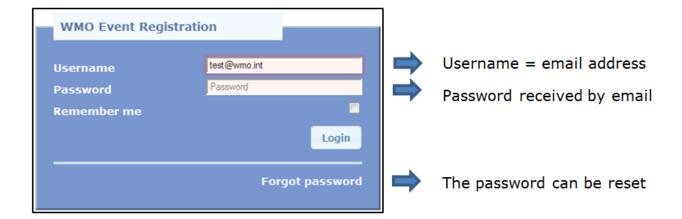
All Permanent Representatives (PRs) of WMO Members have been invited to act as focal points for the online registration of their delegations.

All connection details were sent directly to the PR at the e-mail address that WMO was provided with.

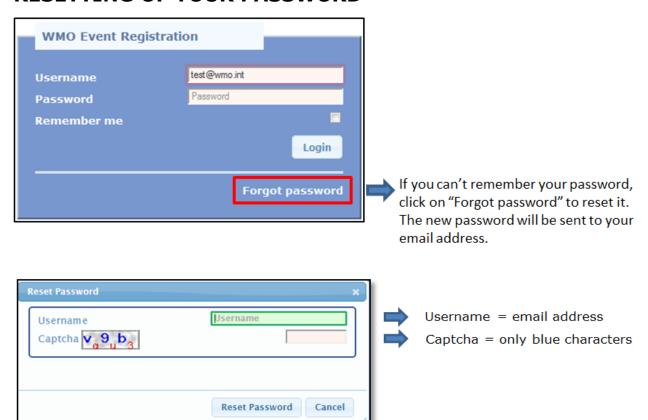
ACCESS TO THE ERS AND LOGIN

Here is the link to access the ERS: https://eventregistration.wmo.int/register/

When you reach the login page, enter your username and password.



RESETTING OF YOUR PASSWORD

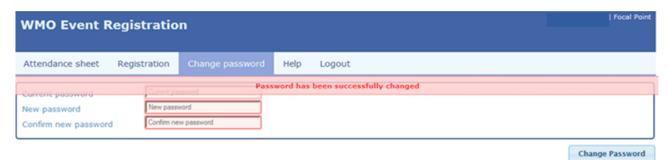


You can also decide to personalize your password.

When logged in, click on the "Change password" tab, enter the current password and the new one.



A confirmation message "Password has been successfully changed" will appear.



If you experience any technical problem or haven't received your password, please contact registration@wmo.int.

STEPS TO FOLLOW TO PRE-REGISTER A PARTICIPANT

OPTION A

I have already pre-registered the participant to a previous WMO event

 \rightarrow the profile of the participant exists in the ERS.

U

- 1. Look for the existing participant's profile and select it
- 2. Verify and update the participant's information

T.

3. Pre-register the participant to the event.

OPTION B

The participant has never attended a WMO event

- → the profile of the participant doesn't exist in the ERS.
- 1. Create the participant's profile

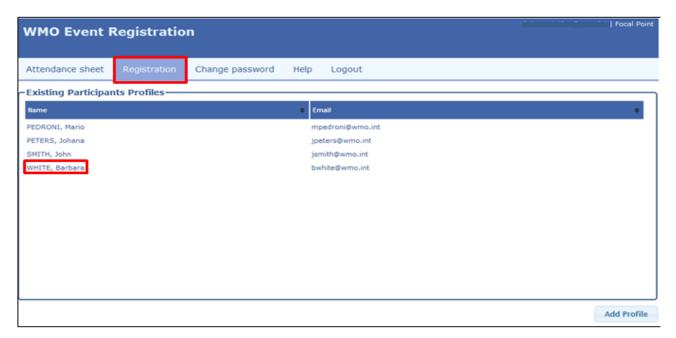
1

2. Pre-register the participant to the event.

OPTION A: The profile of the participant exists in the ERS.

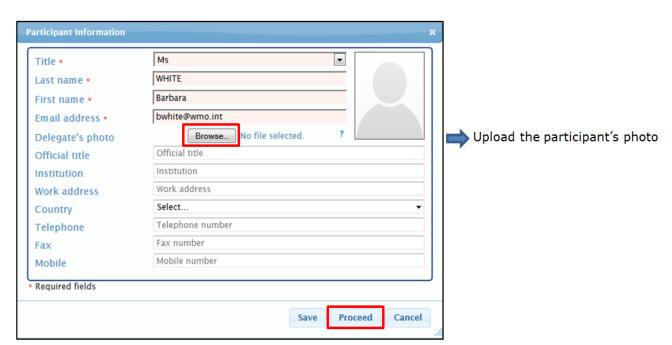
1. Look for the existing participant's profile and select it

Click on the "Registration" tab to have access to all the existing participant's profiles. Look for the participant that you want to pre-register and click on his/her name.



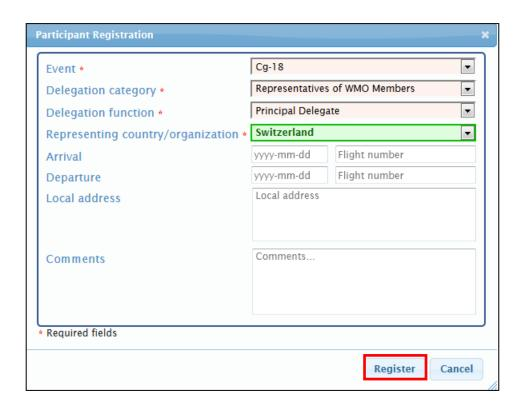
2. <u>Verify and update the participant's information</u>

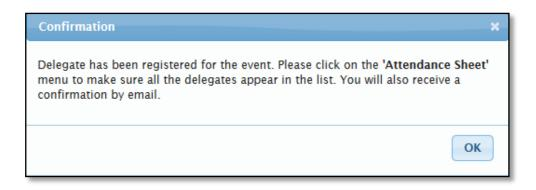
Before clicking on the "Proceed" button, make sure that the existing information is correct, add missing data and upload a photo (if missing).



3. <u>Pre-register the participant to the event</u>

Fill in the fields with the participant's registration information.





OPTION B: The profile of the participant doesn't exist in the ERS.

1. <u>Create the participant's profile</u>

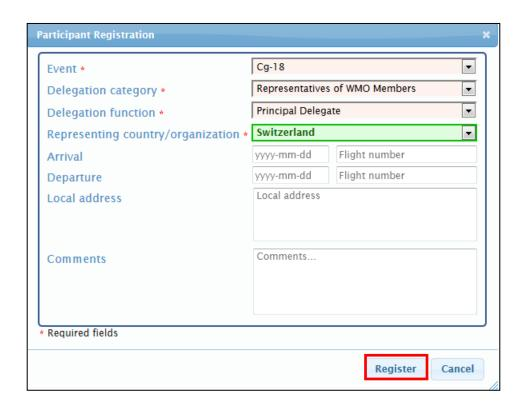
Click on the "Registration" tab and on the " Add Profile" Button.

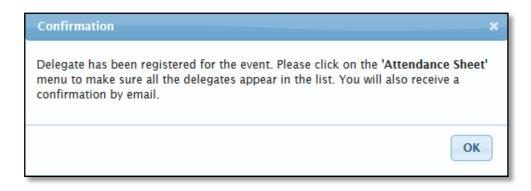
Fill in the fields with the participant's personal information.



2. <u>Pre-register the participant to the event</u>

Fill in the fields with the participant's registration information.





Attendance Sheet

Click on the "Attendance Sheet" tab and select an event to display all the participants that you have already pre-registered for this specific event.





Modifying registration details for participants whose status is already *Confirmed* will change their status back to *Pre-registered*.